FOR SALE Baltimore City, Maryland

1714 EASTERN AVENUE 1714 EASTERN AVENUE | BALTIMORE, MARYLAND 21231

AVAILABLE

1.876 sf

SITE SIZE

0.02 AC

C1 (Neighborhood Business District)

TRAFFIC COUNT

21,120 AADT (Eastern Ave)

SALE PRICE

\$290.000

HIGHLIGHTS

- ► Space designed by award winning designer Ziger Snead
- ► Walking distance to Fells Point
- ► Roof and HVAC replaced within last five years
- ► Great street visibly
- ► Turnkey office furniture potentially included















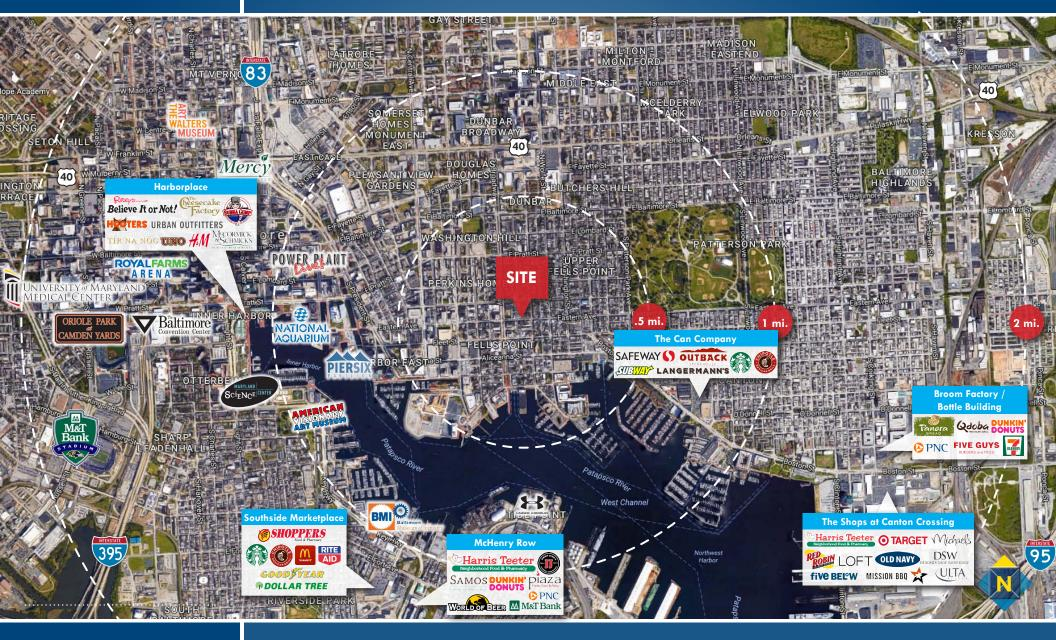




FOR SALE Baltimore City, Maryland

TRADE AREA



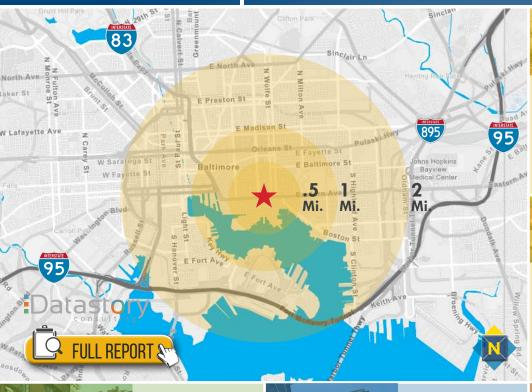




FOR SALE Baltimore City, Maryland

LOCATION / DEMOGRAPHICS

1714 EASTERN AVENUE | BALTIMORE, MARYLAND 21231



13,862 .5 MILES 35,423

6,901 .5 MILES 16,748 1 MILE 57,870 2 MILES

NUMBER OF

HOUSEHOLDS

1.97 .5 MILES 2.04 1 MILE 2.14 2 MILES

AVERAGE

34.2 .5 MILES 33.8 1 MILE 33.4 2 MILES

AVERAGE HH INCOME

133,118

2 MILES

\$99,477 .5 MILES

\$91,566 1 MILE

\$74,724

EDUCATION (COLLEGE+)

> 74.3% .5 MILES

69.8% 1 MILE

61.4% 2 MILES EMPLOYMENT (AGE 16+ IN LABOR FORCE)

> 94.6% .5 MILES

93.7% 1 MILE

92.2% 2 MILES DAYTIME POPULATION

MEDIAN

AGE

15,748 .5 MILES

79,336

255.896

233,890 2 MILES

540/0
METRO
RENTERS
.5 MILES

The popularity of urban life continues to increase for these consumers in their late twenties and thirties. Residents spend a large portion of their wages on rent, clothes, and the latest technology.

1.66
AVERAGE HH SIZE

31.8 MEDIAN AGE

\$52,000 MEDIAN HH INCOME




These educated young singles aren't ready to settle down; they do not own homes or vehicles and choose to spend their disposable income on upscale city living and entertainment.

2.10 AVERAGE HH SIZE

35.5 MEDIAN AGE

\$51,000 MEDIAN HH INCOME




These residents are predominantly single, well-educated professionals in business, finance, legal, computer and entertainment occupations. They are affluent and partial to city living and its amenities.

1.85
AVERAGE HH SIZE

36.9 MEDIAN AGE

\$93,000MEDIAN HH INCOME



Most households receive income from wages or salaries, but nearly 1 in 4 receive assistance. Consumers endeavor to keep up with the latest fashion trends, and most prefer the convenience of fast food.

2.66
AVERAGE HH SIZE

27.6 MEDIAN AGE

\$17,000 MEDIAN HH INCOME



Garry Bains | Real Estate Advisor

7 443.798.9345 ghains@mackenziecommercial.com

