# PARKWAY INDUSTRIAL CENTER 7257 PARKWAY DRIVE | HANOVER, MARYLAND, 21076

#### **AVAILABLE**

Suite 150: 8,459 sf (direct lobby access; divisible)

Suite 240: 1,105 sf Suite 250: 1,523 sf Suite 260: 1,401 sf

W1

### **PARKING RATIO**

3.4/1,000

#### HIGHLIGHTS

- ► Excellent visibility from Route 100
- ► Building signage with visibility on Route 100 available for tenants over 4,000 sf
- ► LED lighting throughout
- ► Local landlord, professional management
- ► Plug and play
- ► Recent common area renovations









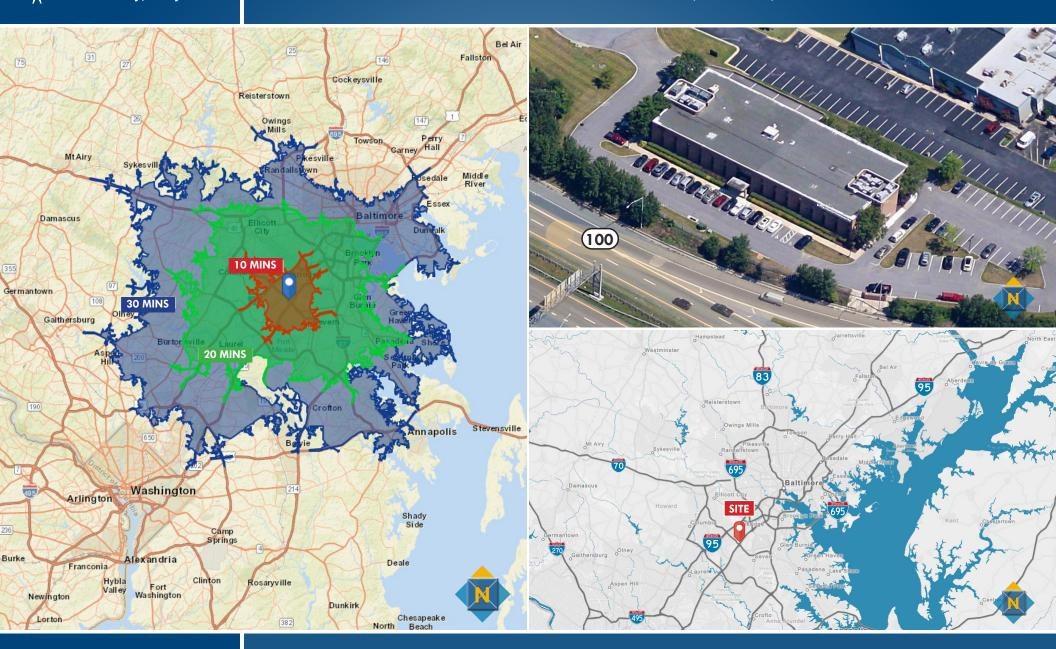


Bethany Hobbs | Real Estate Advisor

**★ 410.953.0359 ★ bhobbs**@mackenziecommercial.com

## **LOCATION**

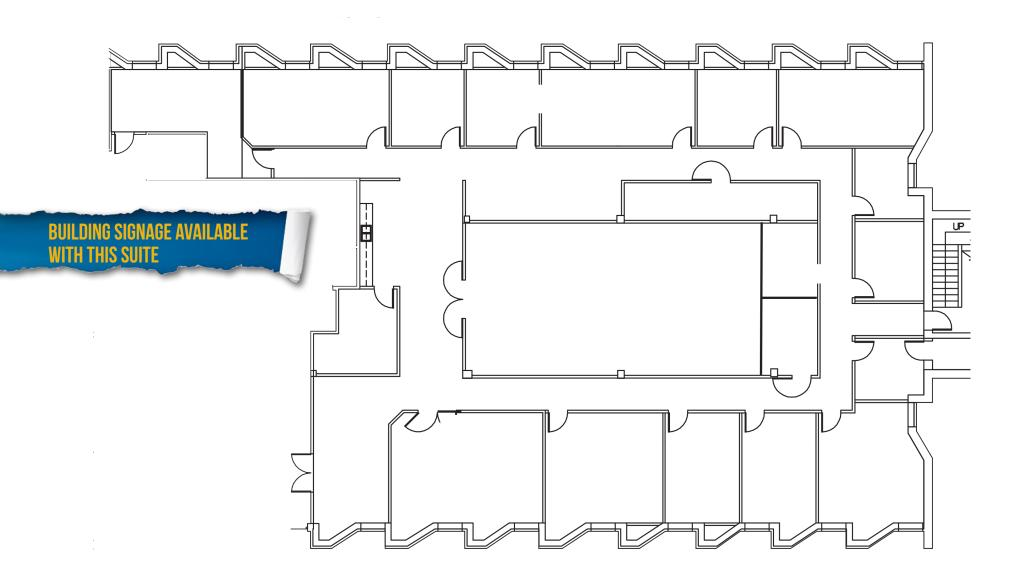
PARKWAY INDUSTRIAL CENTER | 7257 PARKWAY DRIVE | HANOVER, MARYLAND, 21076





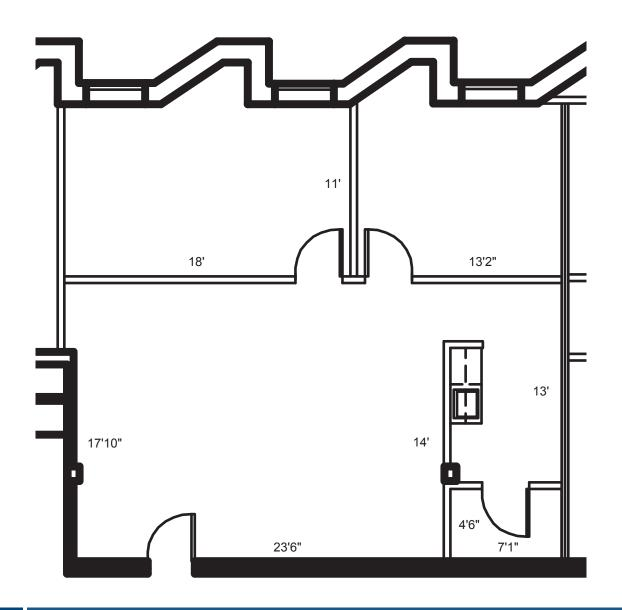
## **FLOOR PLAN**

**SUITE 150: 8,459 SF | 7257 PARKWAY DRIVE | HANOVER, MARYLAND, 21076** 





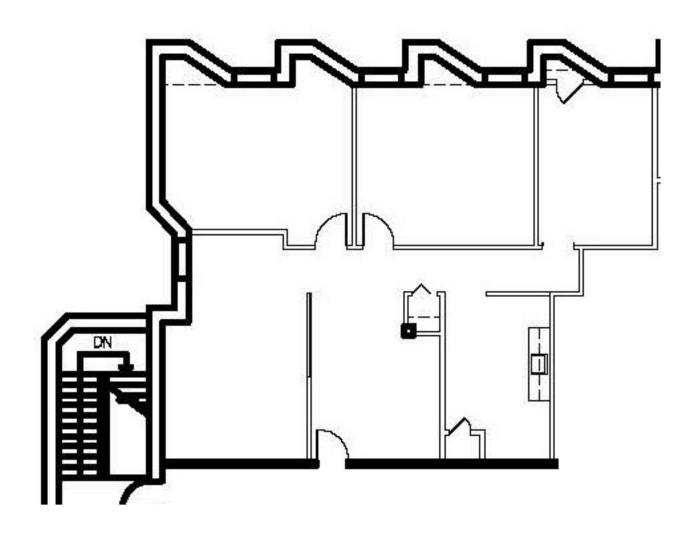
**SUITE 240: 1,105 SF | 7257 PARKWAY DRIVE | HANOVER, MARYLAND, 21076** 





## **FLOOR PLAN**

**SUITE 250: 1,523 SF | 7257 PARKWAY DRIVE | HANOVER, MARYLAND, 21076** 





# FLOOR PLAN

**SUITE 260: 1,401 SF | 7257 PARKWAY DRIVE | HANOVER, MARYLAND, 21076** 

