

1200 BRASS MILL ROAD BELCAMP, MARYLAND 21017

FOR **LEASE**





PROPERTY OVERVIEW

HIGHLIGHTS:

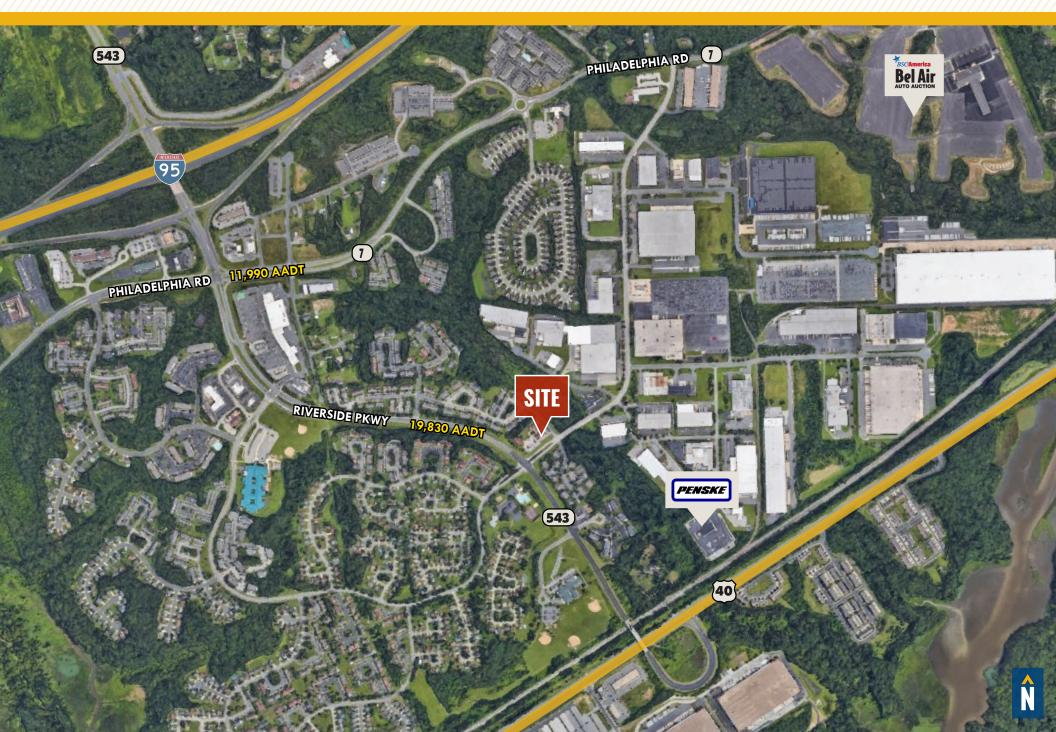
- Excellent location off Riverside Parkway between I-95 and Route 40
- At entrance to Riverside Industrial Park
- Easy access to transportation amenities
- More than adequate on site parking

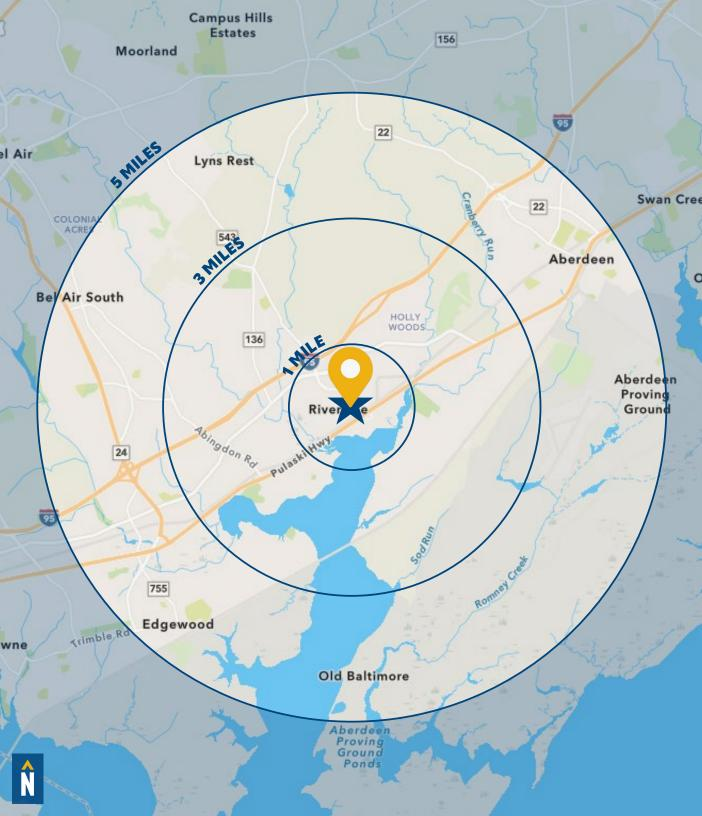
AVAILABLE:	SUITE A: 3,136 SF SUITE C: 3,200 SF SUITE D: 1,050 SF
LOT SIZE:	2.6 ACRES
ZONING:	B1 (GENERAL BUSINESS)
TRAFFIC COUNT:	21,962 AADT (RIVERSIDE PKWY)
RENTAL RATE:	\$15/SF





LOCAL **BIRDSEYE**





DEMOGRAPHICS

	Z	JZ3	
RADIUS:	1 MILE	3 MILES	5 MILES
RESIDEN	TIAL POPU	LATION —	
	7,960	26,242	83,168
DAYTIME	POPULATI	DN	
	8,411	20,982	74,337
AVERAGE	HOUSEHO	LD INCOME	
*	\$98,598	\$130,789	\$119,811
NUMBER	OF HOUSE	HOLDS —	
	3,214	9,881	31,884
MEDIAN	AGE ——		
*	36.2	38.1	38.2
-○ →			
		DS REPORT	

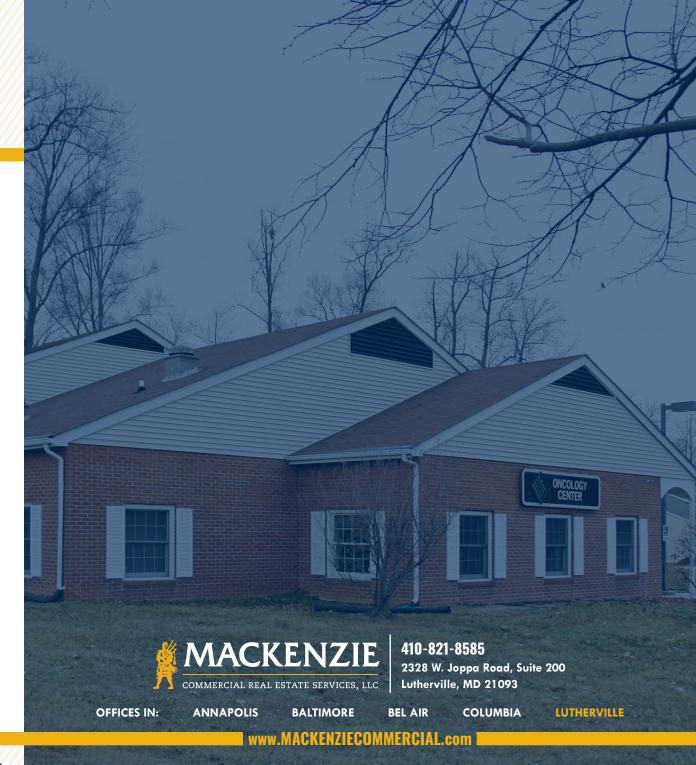
FOR MORE INFO **CONTACT:**



TOM MOTTLEY **SENIOR VICE PRESIDENT & PRINCIPAL** 443.573.3217 TMOTTLEY@mackenziecommercial.com



BSMITH@mackenziecommercial.com





VISIT PROPERTY PAGE FOR MORE INFORMATION.

No warranty or representation, expressed or implied, is made as to the accuracy of the information contained herein, and same is submitted subject to errors, omissions, change of price, rental or other conditions, withdrawal without notice, and to any specific listing conditions imposed by our principals.