

WAREHOUSE PROPERTY

7443 WASHINGTON BOULEVARD | ELKRIDGE, MARYLAND 21075

FOR **SALE**





PROPERTY OVERVIEW

HIGHLIGHTS:

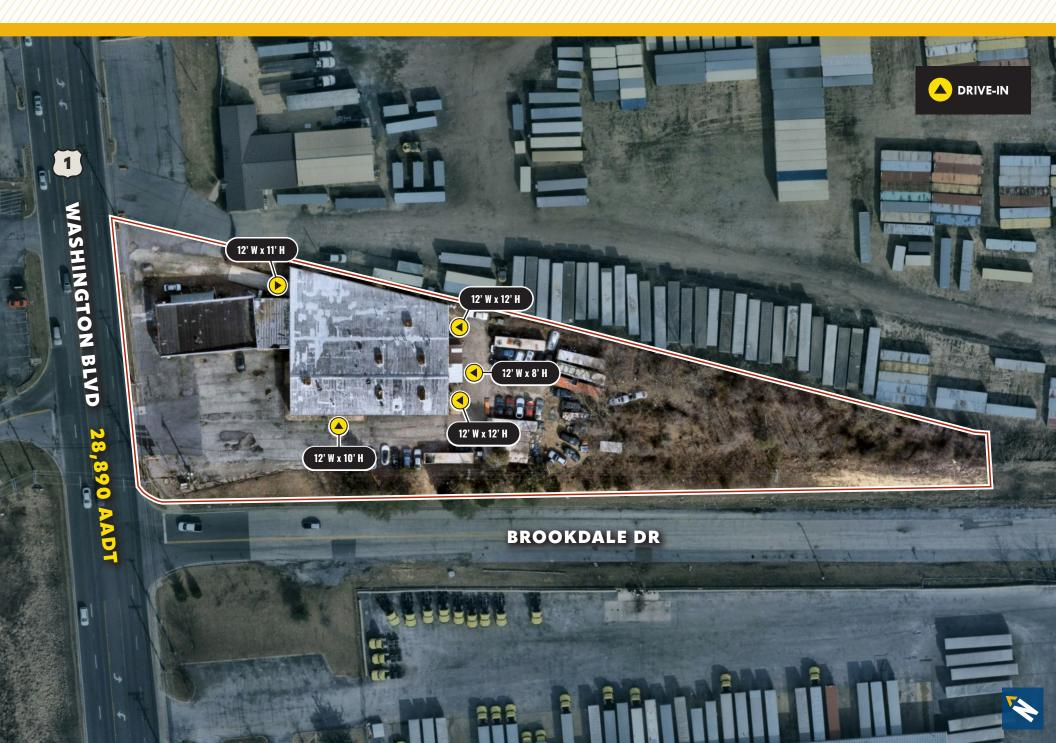
- 17,000 SF \pm warehouse property on 2.43 Ac \pm
- Five (5) drive-ins (oversized)
- High visibility location with 220' ± of frontage on Washington Blvd/Rt. 1 (28,890 cars per day)
- Easy access to I-95, I-295, I-695, Rt. 100, Rt. 32
- Close proximity to BWI Airport and the Port of Baltimore

BUILDING SIZE:	1 <i>7,</i> 000 SF ±
LOT SIZE:	2.43 ACRES ±
CLEAR HEIGHT:	UP TO 23° \pm (VARIES THROUGHOUT)
DRIVE-INS:	5
TRAFFIC COUNT:	28,890 AADT (WASHINGTON BLVD)
ZONING:	CE-CLI (CORRIDOR EMPLOYMENT DIST.) [CONTINUING LIGHT INDUSTRIAL OVERLAY]
SALE PRICE:	\$2,000,000






AERIAL



INTERIOR PHOTOS









LOCAL BIRDSEYE



TRADE A R E A

DRIVING DISTANCE TO:



0.9 MILES **2 MIN. DRIVE**



1.9 MILES **3 MIN. DRIVE**



3.1 MILES
4 MIN. DRIVE



6.9 MILES **8 MIN. DRIVE**



12.7 MILES

13 MIN. DRIVE
(FAIRFIELD
MARINE TERMINAL)

BALTIMORE, MD

13.7 MILES **18 MIN.**

WASHINGTON, DC

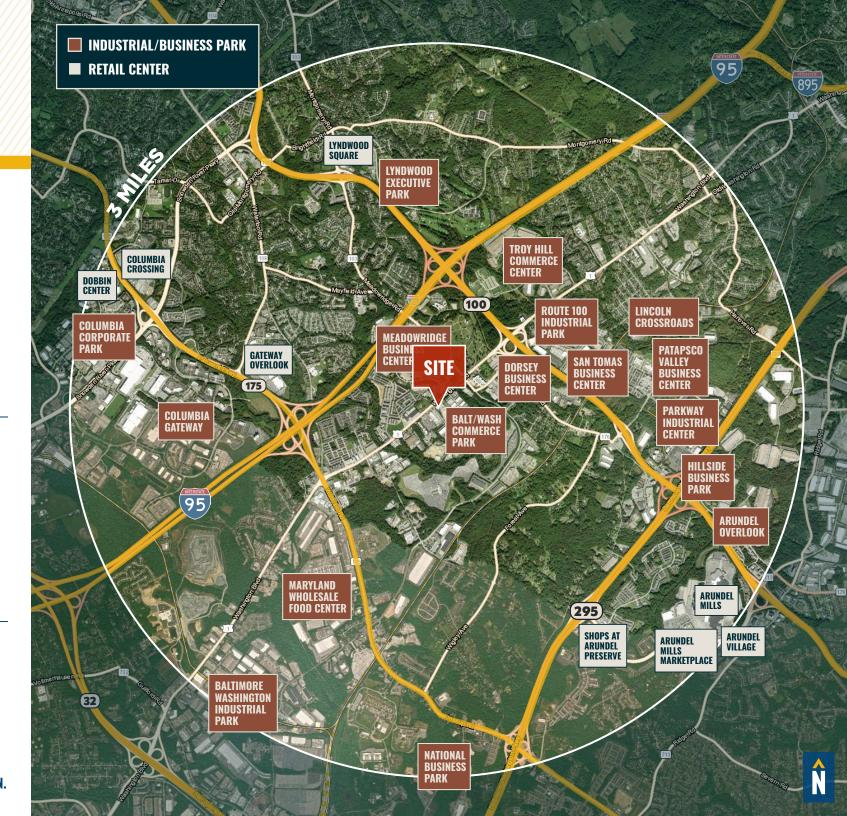
29.5 MILES **42 MIN.**

PHILADELPHIA, PA

115.0 MILES **1 HR. 46 MIN.**

RICHMOND, VA

144.0 MILES **2 HRS. 10 MIN**.



FOR MORE INFO CONTACT:



ANDREW MEEDER, SIOR
SENIOR VICE PRESIDENT & PRINCIPAL
410.494.4881
AMEEDER@mackenziecommercial.com



MATTHEW CURRAN, SIOR
SENIOR VICE PRESIDENT & PRINCIPAL
443.573.3203
MCURRAN@mackenziecommercial.com



ALTON CURRY
REAL ESTATE ADVISOR
443.841.9780
ACURRY@mackenziecommercial.com

