

Presenting
CECIL COUNTY'S
NEWEST MIXED-USE PROJECT...



SOUTHFIELDS OF ELKTON

MD 213 (AUGUSTINE HERMAN HWY) | ELKTON, MD









SEAN LANGFORD
SENIOR VICE PRESIDENT
443.573.3218
SLANGFORD@mackenziecommercial.com

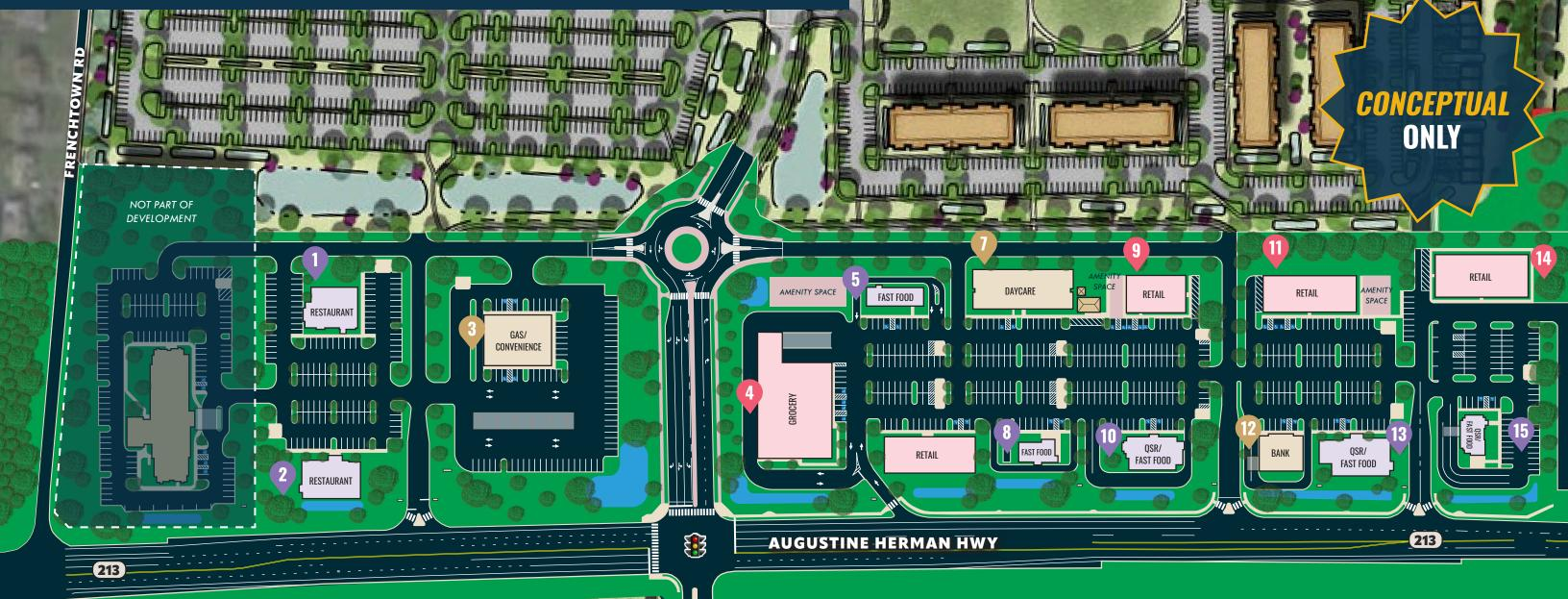
OUTHFIELDS

OVERALL SITE PLAN





RETAIL/COMMERCIAL COMPONENT

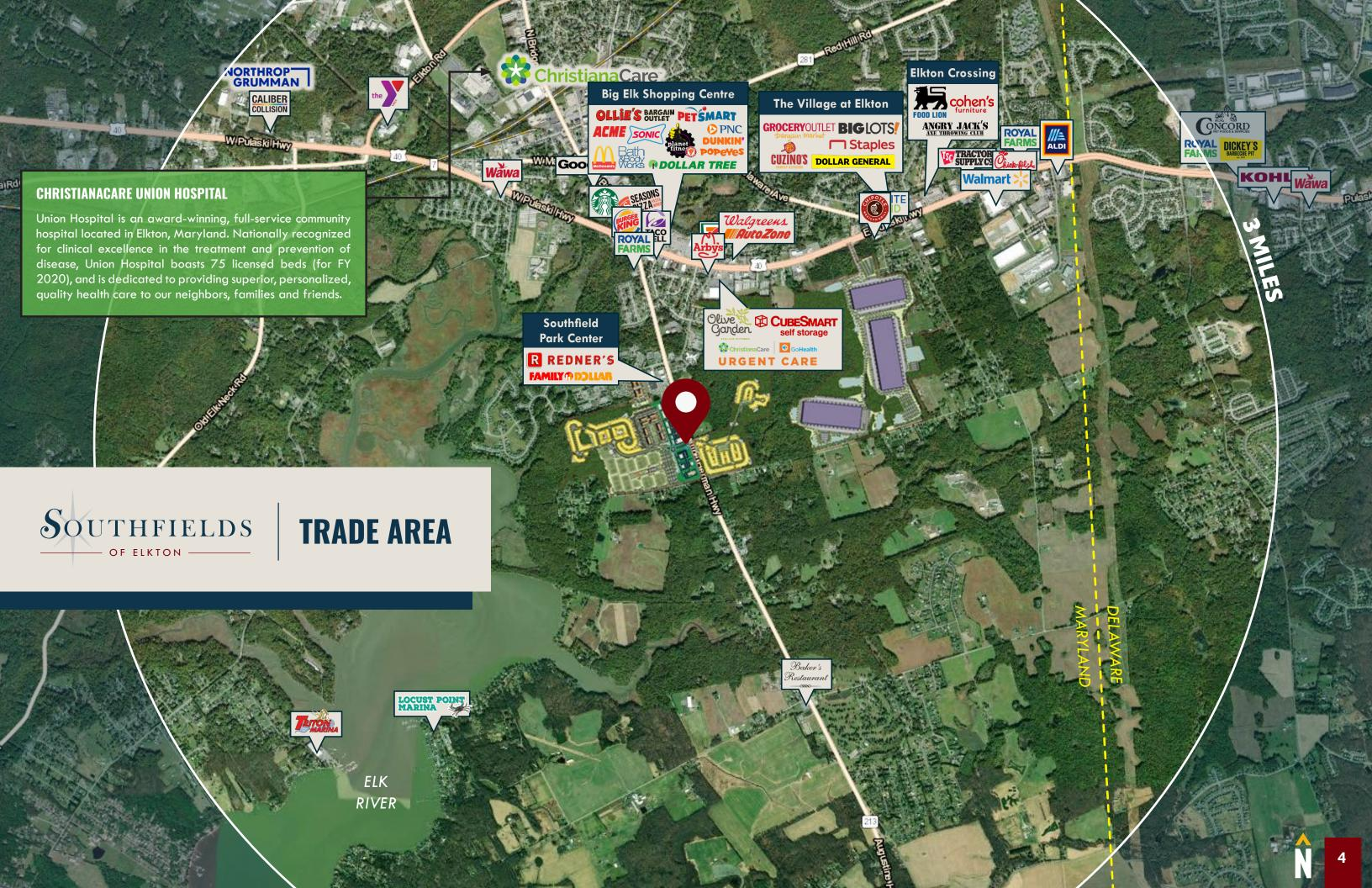




1 RESTAURANT	5,472 SF
1 RESTAURANT	5,900 SF
3 GAS/CONVENIENCE	9,020 SF
4 GROCERY	20,288 SF
5 FAST FOOD	2,696 SF

6 RETAIL	8,432 SF
1 DAYCARE	10,457 SF
8 FAST FOOD	2,064 SF
9 RETAIL	5,558 SF
10 QSR/FAST FOOD	4,796 SF

11 RETAIL	8,834 SF
12 BANK	4,110 SF
13 QSR/FAST FOOD	6,709 SF
14 RETAIL	10,000 SF
15 QSR/FAST FOOD	2,405 SF





UNION HOSPITAL



1.7 miles / 6 min.

Union Hospital is an award-winning, full-service community hospital located in Elkton, Maryland. Nationally recognized for clinical excellence in the treatment and prevention of disease, Union Hospital boasts 75 licensed beds (for FY 2020), and is dedicated to providing superior, personalized, quality health care to our neighbors, families and friends.



ABERDEEN PROVING GROUND (APG)



24.5 miles / 40 min.

The Aberdeen Proving Ground, also known as APG, employs more than 7,500 civilians and 5,000 military personnel. It is Harford County's largest employer and also one of the state's largest employers. APG is also home to the U.S. Army Ordnance Museum, with an outdoor exhibit featuring equipment and vehicles from different 20th century military conflicts.

UNIVERSITY OF DELAWARE



8.7 miles / 19 min.

The University of Delaware is a public research university located in Newark, DE, and is the largest university in the state. UD offers three associate's programs, 148 bachelor's programs, 121 master's programs (with 13 joint degrees) and 55 doctoral programs across its eight colleges. The main campus is in Newark, with satellite campuses in Dover, Wilmington, Lewes and Georgetown.



ECONOMIC IMPACT

The Southfields Economic Impact Study estimated \$60 million dollars of direct and in direct spending attributed to the sports park alone.

- Our design provides over 100 possible sports teams each weekend
- 240,000 Estimated Market Visits Transient market visits do not use the same services as residents
- 45,000 Hotel Room Night Visits





WILMINGTON, DE



21.7 miles / 35 min.

Wilmington is the largest and most populous city in the state of Delaware. It sits at the confluence of the Christina River and Brandywine River, near where the Christina flows into the Delaware River. It is the county seat of New Castle County and one of the major cities in the Delaware Valley metropolitan area. As of the 2018 U.S. census estimate, the city's population is 70,635.

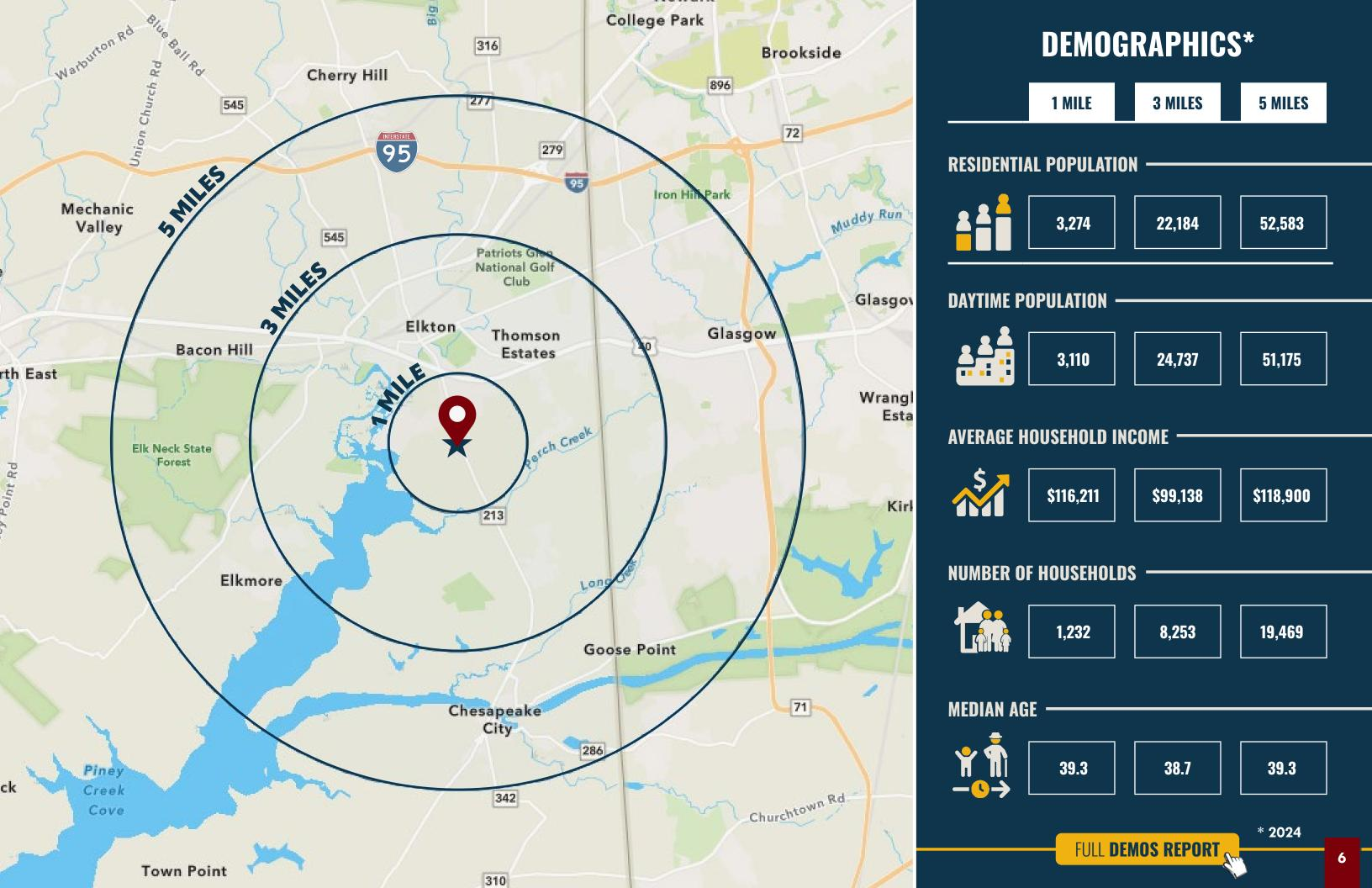


DELAWARE BEACHES



85 miles / 1 hr. 40 min.

Each of the Delaware beaches has its own personality, from fun-and-friendly Rehoboth to young-and-lively Dewey. Up and down the coast, two distinct lifestyles beckon at the Delaware beaches — the breezy oceanside action and the quieter bayside charm. The Delaware beaches also include Bethany, South Bethany, Lewes, Fenwick Island and Cape Henlopen State Park.

















SEAN LANGFORD

SENIOR VICE PRESIDENT MACKENZIE RETAIL, LLC

443.573.3218 SLANGFORD@MACKENZIECOMMERCIAL.COM A PROJECT BY

